

The Wolfson Centre for Bulk Solids Handling Technology

Between Ship and Quay: Ship Unloading technologies

Choice of Equipment



Continuous Ship Unloader versus Crane, Grab and Hopper

CSU

- Limited range of bulk solids
- Specific to bulk density and flow properties
- Higher rates
 - At top end
 - For given machine size
- Less dependent on operator skill

Grab Crane and hopper

- Use for both bulk and unit load
- Range of bulk solids
- More spillage
- Lowest product degradation
- Easy to cope with wide range of bulk densities

Grab Cranes

- All should be "level luffing"!
- Crane type and size
- Grab size
- Cycle time
- Control systems (semi-automation)
- Hoppers
- Dust control

Gantry crane



- Heavy lift
- Fast cycle typ. under 2 min

- High capacity
- eg 65 te, 2500 tph
- Long reach



- Fast cycle, heavy lift
- Even 2 trolleys
- High rate
- Few parts move during cycle – trolley and grab
- Low wear, low maintenance cost per tonne
- Hopper integrated
- Reach for largest ships (Valemax 380,000DWT 65m beam)
- Lends itself well to semiautomation (common for container handling)

Gantry cranes

- Bigger investment
- More space and weight
- No slewing function
 - Must travel to move along hold
 - Not convenient in small holds, esp. during clean-up
- Less flexible hopper normally integrated
 - Cannot be easily converted for unit loads

Level luffing cranes

- "Horse head" versus
- Single boom ("Toplis" rig)



Single-Jib Level-Luffing Crane ("Toplis" gear)

- Invented 1914 by Claude Toplis at Stothert & Pitt
- Level luffing by rope arrangement
- Luffing by rope or crank
- Less costly
- Lower weight
- More maintenance
- Not so well balanced
 - More power required due to lifting of boom
- Long free-swinging length





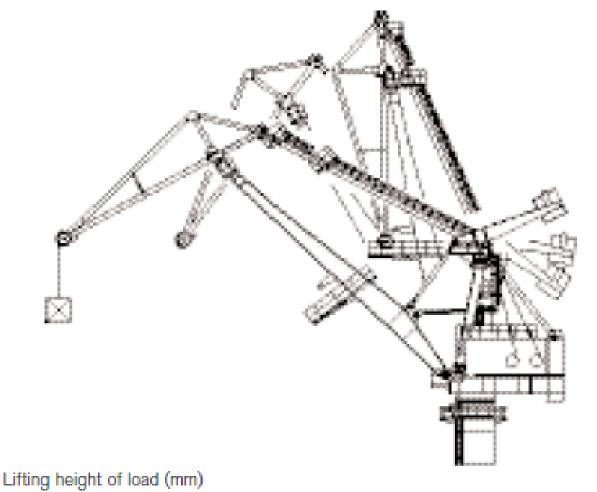


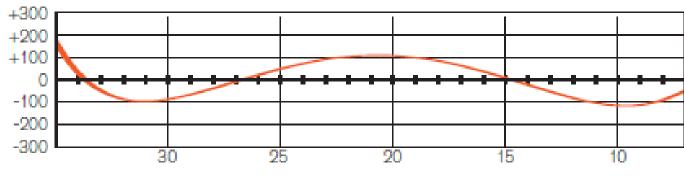
Articulated Jib ("Horse-head") level luffing crane

1.0.

Articulated Jib level luffing crane

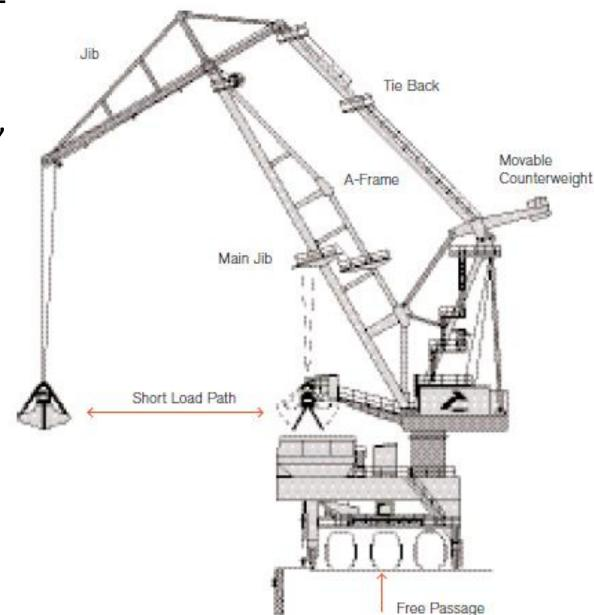
Originated by Babcock and Wilcox in 1930's





Outreach (mm)

- Short free-swinging length less affected by wind and sway
- Accurate and fast operation, reduced spillage
- Low power usage (moving components balanced and load not lifted during luffing)
- Mechanical luffing drive (minimal maintenance)
- Minimum wear on cables (only move during lifting and lowering)
- Lends itself to automation



Level Luffing Cranes

- Popular up to 500-600 tph with grab
- Larger are used
- Hopper required
 - Free standing?
 - "Kangaroo"?
- Flexibility

Hydraulic grab cranes

- Useful for small cargo flows
- 100-200 tph +/-
- Mobile or fixed
- Low cost
- Limited reach
- Readily tradeable
- Uses electrohydraulic grab




Clam-Shell Grabs

For "Class 1" and Class 2" commodities





- Two-Rope or Electro-Hydraulic
- Volume to match crane capacity to bulk solids density
- Different grab size for different commodities!
 - Bulk density change
- Sealing efficiency dribbling
- Cannot dig into "Class 3" commodities









Reducing dust emission from grabs

- Pyramidal covers over open tops
 - Reduce roll-off of excess bulk solid
 - Reduce wind lift-off of dust







Orange-Peel Grabs



- Two-Rope or Electro-Hydraulic
- Can dig into materials that a clamshell grab cannot enter
- Especially good for "Class 3" (extreme shape) commodities
- Scrap metal, biomass, wastes
- No good for "Class 1" (free flowing) commodities – will dribble excessively





Grab weight considerations

- Crane lift limit = weight of grab + weight of grab contents
- If the grab weighs less, then its contents can be greater within a given crane lift capacity;
- BUT: this is only achieved IF the grab volume is increased in the right proportion
- More important to match the grab volume and crane weight limit to the commodity bulk density

But also beware:

- Too light a grab cannot dig into a caked or poorly flowing commodity
- Especially class 3 materials (scrap metal, raw biomass, reclaimed wood, other waste materials . . .)

Free-standing crane discharge hopper

- Size
- Space
- Weight
- Dust
- Grab positioning
 - Use of free-standing hopper requires slewing in each crane cycle
 - Increases cycle time





Controlling dust at grab discharge

- •Containment and shielding against wind
- •Grab lowered inside hopper before opening
 - •The deeper, the better the containment (less extraction needed)
- •Smallest workable size around grab
- •Extraction and filtering of displaced air

"Kangaroo" crane

- In-built hopper attached to portal
- Moves with crane
- Eliminates need for slewing each cycle
- More efficient when traversing
- Universal with gantry crane, optional for levelluffing



Crane Semi-Automation Systems

- Much R&D on full positioning systems for gantry container cranes
 - Not usually on grabs
 - Bulk is small beer by comparison with boxes!
- Part automation available for gantry grab cranes
 - Unknown (?) on other crane types
- Operator controls grab digging operation
- Computer takes over for "return to base" to empty grab
- Many limitations due to unpredictable factors
 - Flex in crane structure
 - Wind

- Flexible
 - Different bulk cargoes
 - Unit loads
- Gentle to cargo
- Cycle time and unloading rate varies
 - With reach and depth through unloading operation
 - With operator skill and fatigue
- Spillage and dust are issues
- •Large size and weight relative to throughput compared to CSU

Grab Cranes summary Fixed (inc. rail mounted) versus mobile harbour cranes



Mobile versus fixed cranes

Fixed / rail mounted

- Heavier
- Balance more optimised
- Faster cycle
- Lower maintenance & "cost of ownership"

Mobile harbour crane (not construction-type crane)

- Flexibility for redeployment elsewhere
- Lighter weight
- Many efficiency and safety features compromised to achieve mobility!

Compromises with mobile cranes

- Invariably single boom
 - Should feature Toplis reeving (for level luffing)
 - Long free-swinging length, much sway and wind effect
 - Normally no moving counter-weight (to save weight)
 - Not so well balanced more load cycling on quayside
 - Inherently more susceptible to overturning
- Time-consuming to travel between holds
- Does not incorporate a kangaroo hopper
- More hydraulic and/or rope drives
 - Higher wear and tear
 - Increased cost of ownership
- Often cabin is less well positioned (poorer view)

Mobile versus rail mounted cranes cont.

- •To be cost effective, the mobile crane must use its mobility to benefit the business
- •A mobile crane used in one place for a long period (years) is unlikely to be an economical alternative to a rail mounted portal crane!

Continuous Ship Unloaders

- •Screw
- Bucket Elevator
- Bucket Wheel
- Blanket Belt
- Pneumatic



iwertell

15.20

discourse in such

- Good for dusty cargos containment
- Throughput medium to moderately high – 800 to 2400tph depending on density
- Low to moderate product degradation
- Free flowing cargos ok
- Moderate energy consumption (~60kW per 100tph)

Screw CSU

- Not good with tramp material
- Loses effectiveness with highly cohesive cargoes

Bucket wheel CSUs

化化 按键

- Autom

Bucket wheel CSU

- High rates 2500 tph and more
- Good for cohesive cargoes
- Low to moderate product degradation

- Large and heavy
- Dust containment not so good





Adjustable "foot" on bucket elevator CSU



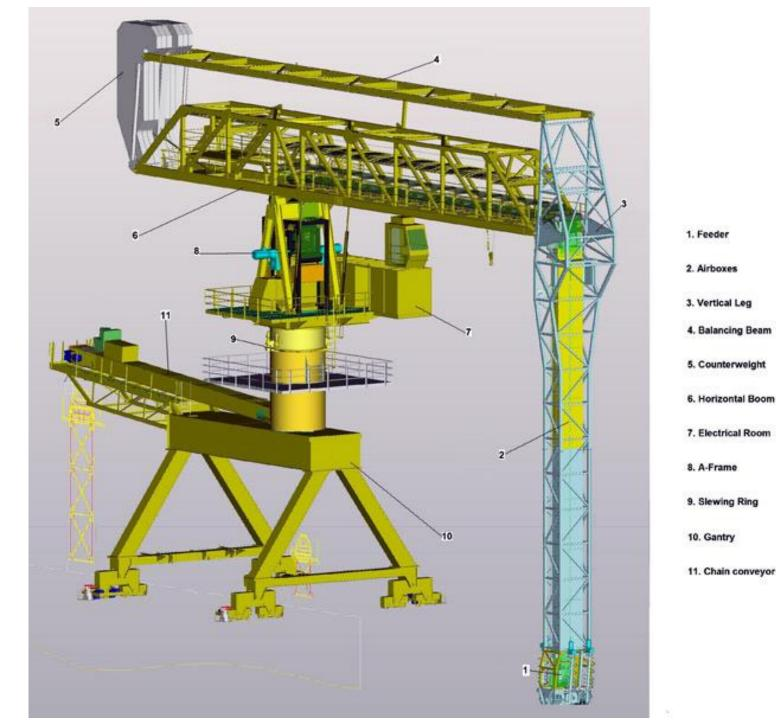
Bucket elevator CSU

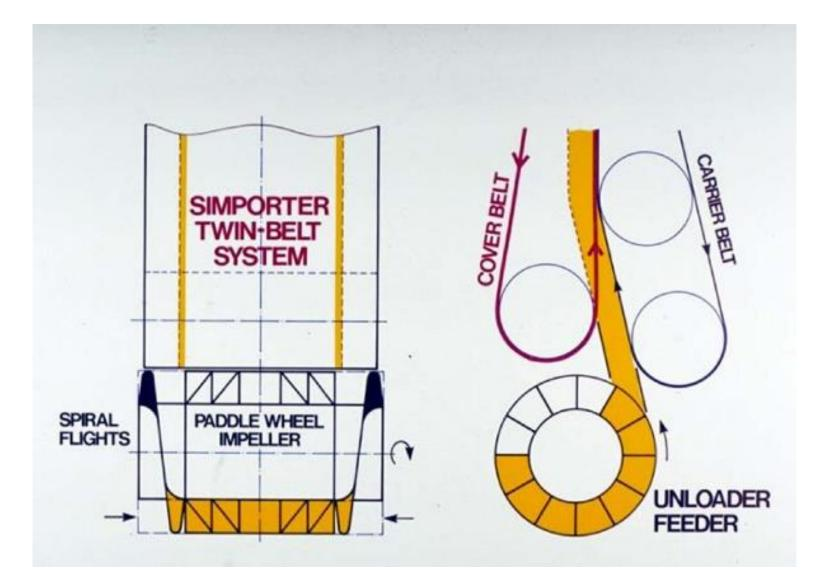
- Medium to high capacities – to 6000 tph or more
- Wide range of rates
- Good for cohesive cargoes
- Low to moderate product degradation

- High weight
- Dust containment not so good
- Damage from tramp material

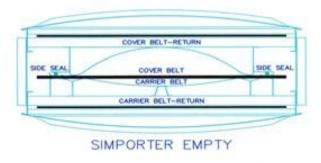
Blanket-belt CSU ("Simporter")

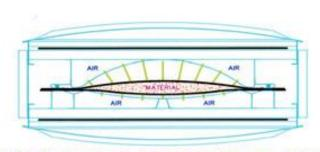
"Simporter" developed by Simon-Carves, sold to Vigan in 2007



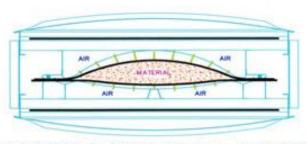


SIMPORTER TWIN-BELT SYSTEM SECTIONS THROUGH AIRBOXES IN ELEVATOR LEG





SIMPORTER RUNNING AT INTERMEDIATE CAPACITY



SIMPORTER RUNNING AT FULL CAPACITY








Blanket-belt (sandwich belt) CSU

- Medium rates 500-1500 tph
- Theoretically, low maintenance
- Low degradation to cargo
- Low energy consumption (~40kW per 100tph)

- Depends on flow properties of cargo
 - Not good for extremely free flowing commodities
- Not popular

Pneumatic CSU





Feeder for cohesive cargoes



Mobile pneumatic CSU BRI LIN

Pneumatic CSU

- Low weight on quayside
- Few moving parts low maintenance
- Excellent for dust containment
- Good for free flowing cargos
 - not for cohesive
 - Feeder can be added for slightly cohesive ones
- Small mobile units available

- Size limited mostly ~200 tph (rarely to 800 tph for favourable cargoes)
- Rate varies with luff and hoist position (reach and depth)
- Damage to coarse particles
 - More dust in material after unloading
 - Particularly during "clean up"
 - Increases dust emission further downstream
- High energy consumption, ~80 to 100kW per 100 tph

Continuous Ship Unloader versus Crane, Grab and Hopper

CSU

- Limited range of bulk solids
- Specific to bulk density and flow properties
- Higher rates
 - At top end
 - For given machine size
- Less dependent on operator skill
- Lends itself to wireless control from ship-board
- Lead time often longer

Grab Crane and hopper

- Use for both bulk and unit load
- Range of bulk solids
- Less damage from tramp material
- More spillage
- Lowest product degradation
- Easy to cope with wide range of bulk densities
- Dependent on operator skill and fatigue



The Wolfson Centre for Bulk Solids Handling Technology

Ship Unloading: Choice of Equipment

